


MGM INSTITUTE OF HEALTH SCIENCES

(Deemed to be University u/s 3 of UGC Act, 1956) Grade 'A' Accredited by NAAC Sector-01, Kamothe, Navi Mumbai -410 209


Tel 022-27432471, 022-27432994, Fax 022 -27431094 E-mail: registrar@mgmuhs.com; Website :www.mgmuhs.com



Amended History

- 1. Approved as per BOM-04/2007, Item 12.1, Dated 14/12/2007.
- 2. Amended as per BOM- 28/2013, Sr. No 2, Dated 26/03/2013
- 3. Amended as per BOM- 38/2014, Dated 28/11/2014
- 4. Amended as per BOM- 45/2016, [Resolution No. 3.1(d)], [Resolution No. 3.1(e)]; Dated 28/04/2016.
- 5. Amended as per BOM- 48/2017, [Resolution No. 5.25]; Dated 24/01/207.
- 6. Amended as per BOM-51/2017, [Resolution No.1.3.7.11], [Resolution No. 1.3.7.13], [Resolution No. 1.3.23]; Dated 28/08/2017.
- 7. Amended as per BOM-52/2018, [Resolution No. 3.5.6], [Resolution No. 3.5.7]; Dated 13/01/2018.
- 8. Amended as per BOM-53/2018, [Resolution No. 4.1.5]; Dated 19/05/2018
- 9. Amended as per BOM-55/2018, [Resolution No. 4.13], [Resolution No. 4.5.4.2], Dated 27/11/2018.

INSPIRING MINDS



Mission

To improve quality of the life for individuals and community by promoting health, preventing and curing disease, advancing biomedical and clinical research and educating tomorrow's Physicians and Scientists.

Vision

By 2020 the MGM University of Health Sciences will rank one of the top private Medical Institution. This will be achieved through ground breaking **discoveries in basic sciences and clinical research** targeted to prevent and relieve human suffering, **excellence in Medical Education** of the next generation of academic clinicians and intrinsic scientists.

MGM University of Health Sciences will transform the **Education of** tomorrow's Physicians and Scientists conducting Medical **Research** to advance health and improving lives by providing world-class patient care.

Many see the 21st Century as the golden age of biomedical research. The MGM University of Health Sciences will position for leadership at the horizon of this new era to promote and stabilise stand human health with a standard of excellence.

Char

It is my p constitue Gandhi M Health S to avail t and your excellen

The MG wap esta vide HRI U.3(A) d Universi efforts of prof essic tech noci Mał atm mar age Science Na\i Mu and Noi the mas state-ofstitutic rther e stringen to state these ar jou ney I re colle

an I det

Tri st es

college:

Aulang

Both the

into ins[.]

undergi courses care to areas. ' in their Patient



Chancellor's Message

It is my pleasure to welcome you to join constituent colleges of Mahatma Gandhi Misson's (MGM) University of Health Sciences, Navi Mumbai. I wish to avail this opportunity to apprise you and your parents about the academic excellence of the deemed university.

The MGM University of Health Sciences was established u/s 3 of UGC Act, 1956 vide HRD Notification No.F.9-21/2005-U.3(A) dated 30-8-2006. The MGM University is an outcome of untiring efforts of our educationists, professionals, social activists, technocrat, students and parents. The Mahatma Gandhi Mission Trust that manages the University of Health Sciences and over 40 institutions in Nav Mumbai, Aurangabad, Nanded, and Noida has the vision to empower the masses with the availability of state-of-the-art education. Most of our stitutions have ISO certifications that other endorse our commitment to stringent quality standards. I am proud to state that we have succeeded in these accomplishments during our journey of the past 25 years.

I recollect the memories of struggle and determination when the MGM Trus : established its two medical colleges, one each at Navi Mumbai and Aurangabad some twenty years ago. Both the medical colleges have grown into institutions imparting both Undergraduate and postgraduate courses, and delivering quality health care to communities in their respective areas. While both colleges are engaged in their primary functions of teaching, Patient care and research, they have also excelled in their pursuit for advancement of science and in taking health services to communities through extension programmes. A shining example is the establishment of the Department of Infectious Diseases in 1993 in collaboration with the University of Texas-Houston, USA. This department has established the stateof-the-art clinical services and laboratories for research and care of infectious diseases and received the acclaim of Director General of ICMR when he stated "MGM is the first medical college in India to establish a separate department of infectious diseases. This is the need of the hour." The department has undertaken pathbreaking research and shaped the course of our national control programmes on HIV/AIDS and tuberculosis. The original research of the constituent colleges has been acclaimed among the scientific world globally.

In an era of economic liberalization and the competition among varsities, both in and out of India, the task of grooming professionals who will compete with the best in the world , is tough. To aid our efforts to excel, MGM University of Health Sciences has the latest research facilities, a dedicated research faculty, as well as an array of distinguished visiting faculty members. The quiet ambience of our campuses, the well filled library with subscriptions to international and national journals, and the lush-green gardens add to our accomplishments.

Considering the manpower needs of

educational, industrial agricultural, and health sector to maintain their steady growth, several fresh M.Sc. courses have courses have been launched. M.Sc. courses introduced at the

University from the current academic vear shall provide knowledge, skills and subsequent employability that are at par with the counterparts in India and abroad. The curricula of the courses have been designed by experts and peer-reviewed with an emphasis on the job requirements of educational institutions, industries, health care, and research institutions. These courses will empower the students to choose a career in a classroom, a research laboratory or an industry. I am happy that the university is ticking towards the pinnacle with the introduction of these value-added postgraduate courses in medical biotechnology, medical genetics and other basic sciences.

Finally, I wish to place on record my gratitude to the founder members, stake-holders, faculty, staff, students and their parents for providing the MGM Trust with your advice and support.

Once again, it is my pleasure to welcome you to join constituent colleges of MGM University of Health Sciences' at Navi Mumbai and Aurangabad.

Kamal Kishore Kadam Chancellor



Dr R.D.Bapat Vice Chancellor



Dr S.N.Kadam Pro Vice Chancellor



Dr N.N.Kadam Director (Examination)



Dr Ajit shroff Dean (Aurangabad Campus)



Dr Z.G. Badade Registrar



Dr G.S.Narshetty Dean (Navi Mumbai Campus) -

U

À1

re:

1)

Tc sh

TO BE CIRCULATED TO COLLEGES CONDUCTING PG COURSE

C. Chide P. C.

Marine Browe 2 Barb

CURRICULUM

SYLLABUS IN M.D. HUMAN PHYSIOLOGY

POST GRADUATE TEACHING / TRAINING COURSE FOR M.D. DEGREE

1) GOAL

To aim of the course is to prepare P.G. student in the subject of Human Physiology who

- 1) Teach and train future undergraduate and postgraduate medical students in
- Human Physiology in Medica! College and Research Institutions.
- 2) Carry dur and guide research and contribute to advancement of the subject.

LEARNING OBJECTIVES:

At the end of training course a P.G. student have thorough knowledge of the body with

- 1) Cognitive domain
 - All the systems of the body should be studied with respect to :
 - a) Historical aspect
 - b) Evolution and development
 - c) Comparative physiology
 - d) Structure-gross and electron microscopic and functions at cellular level
 - e) Qualititative and quantitive aspects
 - f) Regulating mechanisms
 - g) Variations in physiclogical and pathological conditions
 - h) Applied physiology
 - i) Recent advances
- 2) Psychomotor domain :

P. G. student should be able -

- a) to perform human and animal (mammalian and amphibian) experiments. Haematology experiments based on biophysical principles.
- b) to acquire history taking and clinical examination skills.

3) Affective domain :

)

- a) The P.G. students should develop communication skills to interact with students, colleagues, superiors and other staff members.
- b) They should be able to work as a member of a team to earry out teaching as well as research activities.
- c) They should have right attitude (medical ethics) toward teaching profession.

II. COURSE DISCRIPTION

- 1) Eligibility M.B.B.S.
- 2) Selection shall be through a competitive written examination of the objective variety conducted by state entrance board.

Second

1) Theor

2) Pretic

3) To le prac

4) Teac

5) Rese

6) To a

Third

1)

2)

3) Duration of course shall be three years.

COURSE CONTENT

Since the students would be working in the department for three years, the time plan and proposed division of course content will be on the following lines.

First Year :

- 1) Theory :
 - To attend the U.G. lectures and study in detail the following topics : Topics – General physiology, Environment physiology, Nerve, Muscles, Blood, Endocrines, Reproduction, Alimentary system. Also lectures on Metabolism in Biochemsitry.

• To attend P.G. lectures at other P.G. Centre.

- 2) Practicals:
 - To attend the practical and demonstrations tought by senior teachers for U.G. students.

First Term : Haematology, Nerve, Muscle, Heart.

Second Term : Clinical examination.

- To learn basic techniques and instruments used for U.G. practicals.
- Micro teaching sessions for practicals.
- 3) To learn evaluation techniques.
- 4) Research :
 - To attend and present Journal Club / Seminars.
 - Visits to library and get acquainted with scientific journals,
 - Second half of First year review of literature to choose the topic of the dissertation.
- 5) Exposure to Medical Education and Technology Workshops, held either by local faculty members or MUHS.

2

Second Year :

1) Theory

- To attend the U.G. lectures and study in detail the following topics. Topics - Renal physiology, Cardio Vascular System, Respiratory system, Exercise physiology, Special senses, Central Nervous System.
- To attend demonstrations and lectures in Anatomy in CNS. \sqrt{C}

2) Preticals :

To perform amphibian and mammalian experiments, inclusive of basic techniques of handling of laboratory animals, anaesthesia, dissertation and instruments.

3) To learn in details the teaching learning methods and the methods of evaluation in practical and theory.

4) Teaching :

- Small group teaching in practicals and demonstrations:
- Should learn to use audiovisual aids.

5) Research :

- To carry out dissertation work and to learn basic topics in statistics.
- 6) To attend meeting organized by clinical departments
 - 0 Two months clinical posting (In Medicine – 1 month, elective – 1 month such as Family Planning, Radiodiagnosis, Chest, Blood Bank etc) Posting in Medicine to understand Pathophysiology of disease processes. Also learn the basic principles of diagnostic technique and management.

Third Year :

- 1) Research:
 - Completion and submission of dissertation after completing 2 years (4 terms) of PG and 6 months, prior to commencement of examination. If not submitted in stipulated time a term may be extended.
 - Writing articles for publication.

2) Teaching:

- To teach all practicals to U.G. students.
- To conduct microteaching sessions for 1st year P.G. students.
- To teach theory topics in small groups for U.G. students.

- 3) Practicals
 - To carry animal experiments independently ¢
 - Journal completion
 - UG as usual .
 - PG as practicals
 - Clinical posting record

THEORY TOPICS :

In addition to U.G. syllabus

1) General Physiology

- •
- Biological membranes with details of membrance receptors. Physiology of growth and senescence. •

7)

8

9

Principles and applications – Genetics

- 2) Environmental Physiology :
 - Physiology of deep sea diving •
 - Space physiology
 - High altitude physiology
 - Temperature regulation Hypothermia, Hyperthermia
 - Pollution air, noise
- 3) Nerve:

Experimental techniques to study bioelectrical phenomena (Voltage • Clamp Technique, cathode ray sciloscope, S.D. curve, nerve conduction studies)

4). Muscle :

- E.M.G. details. æ
- Smooth muscle e
- Pathophysiology of muscle discorders. 0
- 5) Blood
 - Immunity details
 - Plasmin system
 - Tissue typing

6) Cardio Vascular System :

- Echocardiography and vector cardiography, ECG. Stress test, CT scan.
- Cardiac Catheterisation and other invasive procedures. Flowmeters / Ultrsongraphy

- 7) Respiratory System :
 - Lung function tests details
 - Blood gas analysis
 - Hyperberic oxygen
 - Artificial respiration / Cardiopulmonary resuscitation

8) Endocrines:

- Radio immuno assay
- 9) Reproductive System :
 - Invitro fertilization
 - Contraceptives details
 - Neonatal and foetal physiology

10) Alimentary System

- Gastro-intestinal hormones details
- Gastro interstinal motility details
- Absorption of nutrients

11) Renal Physiology :

- Artificial kidney
- Acid base balance details
- Cystrometry

12) Central Nervous System :

- Higher function (Speech, memory, learning, behavioural physiology, sleep and wakefulness)
- Voluntary movement
- Details of the following topics covering physiological anatomy, connectionintrinsic, Extrinsic, methods of study of functions with diagnostic techniques, functions.
- Physiological basis of manifestations of the diseases of the following

5

- i) Cerebral cortex
- ii) Basal ganglia
- iii) Cerebellum
- iv) Reticular formation
 - v) Thalamus
 - vi) Hypothalamus
 - vii) A.N.S.
 - viii) Limbic system
- Any recent techniques principles and their applications
- CT scan, MRI

13) Special Senses :

- Audiometry
- Retinoscopy, fundoscopy, computerized perimetry
- Electrophysiology of retina, chochlea

14) Exercise Physiology :

- Concept of health fitness
- Physical fitness, its components and evaluation
- Adaptions due to prolonged conditioning

15) Nutrition :

• Relationship of diet and diseases, starvation, obesity

16) Stress relaxation technique :

• Principles of various stages of yoga, breathing exercises, Mediatation and others.

ĩ

PRACTICALS:

In addition to UG syllabus : To be able to perform hematology demonstrations – Reticulocyte count, platelet count. Interpretation of peripheral and bone marrow smear.

- 1) Recording of blood pressure and respiration in mammalian animal.
 - Effects of vagal stimulation and ablation
 - Effects of Asphyxia
 - Actions of Acetylcholine
 - Clamping of carotid arteries
 - Circulatory shock

2) Perfusion of mammalian hear

• Effects of various factors

3) Recording of smooth muscle activities and effects of various factor

- 4) Clinical presentations common cases
- 5) Human experiments EMG, ECG, Spirometry, Ergography, Nerve conduction

6) Interpretation of biochemical reports

II TEACHING LEARNING METHODS :

The teaching learning activities would consists of

- 1) Attending U.G. lecture.
- 2) Attending P.G. lecture.
- 3) Microteaching sessions
- 4) Journal clubs moderated by teachers
- 5) Seminars, symposia, panel discussion of suitable topics moderated by teachers

- (6) Lectures and practicals prepared and presented by students under supervision *
- Attend and participate in conferences, workshops and share knowledge and Experiences with others.
- Visits to various clinic departments to gain the knowledge of various techniques used to study the functions of various systems.
- 9) Educational exchange programme.

I. Recommending reading :

Text book of Physiology :

- Text book of Medical Physiology Guyton & Hall
- Review of Medical Physiology -- William Ganong
- Berne and Levy Physiology
- S. Wright's Applied Physiology
- Vande's Human Physiology
- Best and Taylor
- Monographs
- Comparative Physiology Prosser and Brown
- Biostatistics
- Medical Education Technology

Journals :

- Annual review of physiology
- American J. of Physiology
- Physiological review
- Recent advances in Physiology
- Indian J. of Phy. And other related clinical journals
- British Medical Bulletin

IV EVALUATION :

Formative -

The students will be assessed through out the course on following lines: 1) Attendance 2)Knowledge as tested by written, practical and viva examinations

- Alternations in seminars 4) Relationship with colleagues, superiors, students
- staff members.

The 5 point scale is used

Points

Unsatisfactory Satisfactory but needs improvement

Satisfactory	3
Good	4
Outstanding.	5

Regular feed back will be given to the P.G. students noting their strength, weaknesses and measures to improve.

Summative- Same as in preamble The 6 points scale is used

Very poor	Zero
Роог	1
Below average	2
Average	3
Guod	4
Very good	5
Outstanding	6
Heads of passing: A) Theory B) Prac	ical C) Viva

Standard of Passing: a candidate shall obtain in each of the head of passing on average of minimum three points.

A) Theory examination : 4 Papers, each of 100 marks Duration of each paper : 3 hrs.

Each paper will have 2 long questions and 2 short notes questions with 3 notes (20 marks each) (10 marks each)

Paper I General and cellular physiology, applied Biochemistry, Biophysics / And Biostatistics

Paper II Advanced systemic Physiology and environmental Physiology

Paper III History of Physiology, Comparative Physiology and Applied Physiology

Paper IV Recent advances, Medical Education Technology(MET), Medical ethics

Instruction regarding weight age given to each system be communicated to paper setter and examiners.

25

25

25

B) Practical Examination: 200 Marks

1) Amphibian and mammalian experiments, graphs,

2) Clinical case presentation and discussion.

3) Human experiments

4) Hematology experiments

Distribution of Marks (Practicals)

- Human experiment 25.
- Amphibian

Mammalian

Hematology

Clinical Presentation	25
MURCEN HERBERT HERBERT	38
Viva	5()

6) Viva Examination : Duration - hour per student

1) General Viva	30 Minutes
2) Viva on dissertation	
3) Microteaching	10 Minutes

D) Internal assessment score obtained by the candidate throughout the course is to be communicated to the university.

Bom 28/2013, Dated 20/03/2013

MGMIHS

Annexure - 11

MD (Physiology) – Syllabus of Practical

PART - I : HAEMATOLOGY
The Microscope and Collection of Blood
Estimation of Hemoglobia content of Blood
W.B.C. Count
R.B.C. Count
R.B.C. Count Determination of Blood Groups, Blood Transfusion
Differential W.B.C. Count
Determination of Bleeding Time & Coagulation Time
Platelets / Thrombocytes
Reticulocyte Count
Reticulocyte Count Determination of Erythrocyte Sedimentation Rate & Estimation of
Packed Cell Volume
Anemia & Blood Indices
Osmotic fragility of red blood cells
PART - U: CLINICAL PHYSILOGI
Introduction to Clinical Examination
CA tornal Duice & Estimation of Concast
Maggurement of blood flow by venous occlusion plantysmography
Determination of Arterial Blood Pressure
Clinical Examination of Cardiovascular system
Clinical Examination of Respiratory system
Non
Clinical Examination of the Alimentary system And the Account
all : 1 Examination of Higher Functions
Clinical Examination of Other Crantal Nerves - 1, v, var as a
Clinical Examination of Sensory System
Clinical Examination of Motor System-1
Clinical Examination of Motor System-II
5 Title of Practical
6 Tests for Hearing & Deafness
7 Clinical Examination of Eyes
8 Visual Reflexes
A officity of Vision
PART - III "HUMAN PHYSIOLOGY
TO PET A COLOR OF COLOR
El El association apply (E.C.G.). Systolic time intervar, ou ous con
EXTERNAL TRANSPORTED AND A LOCAL AND A LOCAL AND
04 Stethography
 05 Ergography 06 Perimetry ,Colour Vision, Retioscopy, opthalmoscopy , Phacoscopy

070

9

13 | Page

)7	Reproductive system: Semen analysis, Pregnancy diagnostic tests
08	Body Temperature in Man
09	B.M.I. & balanced diet
10	Hand grip dynamometer
11	Autonomic function test
12	Polywrite D Machine
13	Nervous System
·25.	d) NCV, EMG, evoked potentials
14	
3	THE DE THE EXPERIMENTAL PHYSIOLOGY (Ampuisian)
01	Introduction to experimental physiology and Study of Instruments
02	Normal Cardiogram Effect of Temperature on Frog S Heart
03	Properties of Cardiac Muscle-I
04	Properties of Cardiac Muscle-II
05	Properties of Cardiac Muscle-III
06	Beneficial Effect
07	Nervous Regulation of Heart
08	Vagal Escape
09	Effect of Acetyholine on Frog's Heart
10	Effect of Adrenaline on Frog's Heart
11.	Effect of Nicotine on Frog's Heart
12	Effect of various lons on isolated Frog's Heart
13	Simple Muscle Curve
14	Effect of Various Strengths of Stimuli
15	Effect of Load
16	Genesis of Tetanus
17	Phenomenon of Fatigue .
- 18	D and a flower in from
10	PHYSIOLOGY (Mammanan)
01	Experiments: (Fig Dale's bath, Dog dissection-experimental setup,
	langendorff's apparatus)
	PART-VI : CASE STUDIES
0	RS: obstructive – Bronchial asthma, TB
0	2 CVS: CHD, Vulvular lesions, CCF, RHD
Ō	TT AL AND A DEPENDING
10	4 Renal: Chronic renal disease
	5 CNS: Hemiplegia
	06 Reproduction : Infertility
to	07 Abdomen: Cirrhosis / Hepatosplenomegaly
T	08 Blood : Anemia
	09 Special senses: cataract, Refractive errors, deafness
	10 GIT: Peptic ulcer, acid peptic disease
-	11 General: PUO, obesity

14 Page

07Q

H.G.H.T.F.S., WAVI MUMBAT יייור בינויא ויאנה שול איריו גליייו - : 125

ADDROX UN METERMENTER LOUNT Date:-8.10.2014

PIty/1311/2014 MGMMG

LIST OF PHYSIOLOGY BOOKS FOR MD PHYSIOLOGY (POSTGRADUATE COURSE)

Text books

ร.พ.	Name of the book	Name of the Author		
1.	Textbook of Medical Physiology	Guyton & Hall		
2.	Ganong's review of medical physiology	Barrett & Barman		
3.	Physiological basis of medical practice	Best & Taylor		
4.	Physiology	Berne & Levy		
5.	Textbook of Physiology Volume 1& 2	Harry D. Patton		
6.	Medical Physiology, Updated Edition Boron			
7,	Textbook Of Medical Physiology Indu Khurana			
8.	Samson Wright's Applied Physiology Cyril A. Keele			
9.	Vander's Human Physiology Eric P. Widm Hershel Raff			
10.				
11.				

B. Practical books

S.N.	Name of the book	Name of the Author	
1.	Practical Physiology		
2.	Textbook of practical Physiology	A. K. Jain C. L. Ghai	
3.	Practical Physiology		
4.	Textbook of practical Physiology	G. K. Pal	
5.	Hutchison's Clinical Methods	V. D. Joshi Donald Hunter	
6.	MacLeod's Clinical Examination	Douglas & Nicol & Robertson	

The above list of books is recommended by Board of studies for MGMIHS University.

Dr. R. S. Inamdar Dr. Sangita Phatale MGM Medical College, Navl Mumbal & Aurangabad

To -Dr. Deepak A. D. Chairman Board of Studies MGMIHS Professor & Head Department of Biochemistry, M.G.M. Medical College, Kamothe, Navi Mumbal.

> BOM 38/2014, duted 28.1 2014 APP-adued in

MGM INSTITUTE OF HEALTH SCIENCES, NAVI MUMBAI

MARKLIST FOR PRACTICAL AND VIVA-VOCE EXAMINATION

COURSE / EXAM : PG -

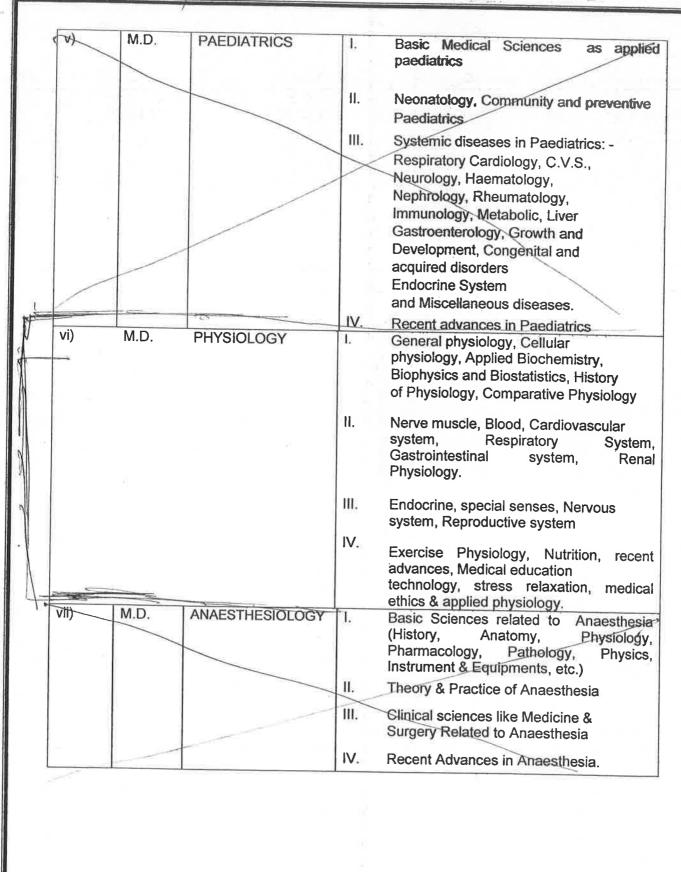
EXAM CENTRE:_

DATE OF EXAMINATION: ______EXAMINATION FOR: M.D. (PHYSIOLOGY)

Seat No.				1			2		3		Grand Total
	Human Experiment	Amphibian	Mammalian	Haematology	Clinical Presentation	Total	Microteaching	Viva-Voce		Practical Total =400 Marks	
	50	50	50	50	50	250	50	Viva 90	Dissertation Viva 10	Total 100	(1+2+3)
		1									

NAME OF EXAMINER	COLLEGE	SIGNATURE WITH DATE
<u>1.</u>		
<u>2.</u>		
<u>3.</u>		
<u>4.</u>		

Page 17



6

AURANGABAD

- MGM's Jawaharlal Nehru Engineering College
- MGM's Institute of Management
- MGM's Mother Teresa College of Nursing
- · MGM's Mother Teresa Institute of Nursing Education
- MGM's College of Journalism & Media Science
- · MGM's Medical Center & Research Institute
- MGM's College of Fine Arts
- MGM's Dr. D. Y. Pathrikar College of Comp. Sc. & Tech.
- MGM's Hospital & Research Center
- MGM's College of Agricultural Bio-Technology
- · MGM's Dept. of Bio-Technology & Bio-informaties.
- · MGM's Inst. of Hotel Management & Catering Tech.
- MGM's Institute of Indian & foreign Languages & Comm.
- · MGM's College of Physiotherapy
- MGM's Hospital, Ajabnagar
- MGM's Sangeet Academy (Mahagami)
- · MGM's Institute Naturopathy & Yoga
- · MGM's Sports Club & Stadium
- · MGM's Institute of Vocational Courses
- MGM's Horticulture
- MGM's Health Care Management
- MGM's Junior College of Education (Eng. & Mar.)
- MGM's Sanskar Vidyalaya (Pri. & Sec. Mar.)
- MGM's Clover Dale School (Pri. & Sec. Eng.)
- MGM's First Steps School (Pre-Primary English)
- MGM's Sanskar Vidyalaya (Pre-Priamary Marathi)
- MGM's School of Biomedical Sciences

NAVI MUMBAI

- · MGM's College of Engineering & Technology
- MGM's Institute of Management Studies & Research
- MGM's Dental College & Hospital
- MGM's College of Physiotherapy
- MGM's College of Media Science
- MGM's Institute of Research
- MGM's New Bombay Hospital, Vashi
- MGM's Hospital, CBD
- · MGM's Hospital, Kamothe
- MGM's Hospital, Kalamboli
- · MGM's Infotech & Research Centre
- · MGM's Pre-Primary School (English & Marathi)
- MGM's Primary & Secondatry School (Eng. & Mar.)
- MGM's Junior College Science
- MGM's Florence Nightingale Inst. Nursing Edu.

NANDED

- MGM's College of Engineering
- · MGM's College of Fine Arts
- · MGM's College of Computer Science
- MGM's College of Journalism & Media Science
- · MGM's Centre for Astronomy & Space Tech.
- MGM's College of Library & Information Science

PARBHANI

MGM's College of Computer Science

NOIDA (U.P.)



IN PURSUIT OF **EXCELLENCE**

MGM DEEMED UNIVERSITY **OF HEALTH SCIENCES**

Constituent Colleges

Navi Mumbai

M.G.M. Medical College

M.G.M School of Biomedical Science M.G.M School of Physiotherapy M.G.M New Bombay College of Nursing

M.G.M College of Nursing

Aurangabad ~

M.G.M. Medical College M.G.M School of Biomedical Science M.G.M School of Physiotherapy M.G.M College of Nursing



MAHATMA GANDHI MISSION 00

MGM's College of Engineering & Technology

- MGM's Junior College of Vocational Courses
- MGM's College of Nursing
- MGM's College of Law



MGM University of Health Sciences (Education - Health Services - Research) A Mission started, nurtured and Managed by Professional Doctors, Scientists Engineers...



MGM INSTITUTE OF HEALTH SCIENCES

(Deemed University u/s 3 of UGC Act, 1956) Post Box -6, MGM Educational Complex, Sector-18, Kamothe, Navi Mumbai – 410209 Ph : - 022-27422471, 65168127, 65138121 Fax : 022-27420320 E-mail : mgmuniversity@mgmuhs.com Website: www.mgmuhs.com

Resolution 210. - 3.1 (d

A) Present Pattern -

ANNEXURE-II BOM-45/2016

Paper I - General physiology, Cellular physiology, Applied Biochemistry, Biophysics and Biostatistics, History of Physiology, Comparative Physiology BOM-45/2016

Paper II - Nerve muscle, Blood, Cardiovascular system, Respiratory System, Gastrointestinal system, Renal Physiology.

Paper III - Endocrine, special senses, Nervous system, Reproductive system

Paper IV - Exercise Physiology, Nutrition, recent advances, Medical education technology, stress relaxation, medical ethics & applied physiology

B) Proposed Pattern (MCI Competency Based PG Programme Booklet)

There should be 4 theory papers:

Paper - I General physiology including History of physic	logy
--	------

Paper - II Systemic physiology (system providing transport, nutrition and energy) including Comparative physiology.

- Paper III Systemic physiology (system concerned with procreation, regulation and neural control)
- Paper IV Applied Physiology including Recent advances

Paper - I : General & Cellular Physiology including Genetic Basic & Historical Perspectives; //

- Physiology of cell; various cellular mechanisms. Genetic control mechanisms.
- Various principles involved in physiological phenomenon, e.g. haemodynamics, bio-electrical potentials, body fluids, methods of measurements.
- Interaction of human body in ambient environment including high altitude and deep sea.
- 4. Sports physiology
- 5. Yoga & Meditation.
- 6. History of Physiology

Paper - II: Systemic

Systemic Physiology Nutrition & Energy)

(Systems providing

Transport,

- 1. Blood & Immunity
- 2. Cardio Vascular System
- 3. Respiratory System
- 4. Gastro Intestinal Tract & Dietary requirements
- 5. Excretion, pH & water & Electrolyte balance
- 6. Encoarative Physiolog

Systemic Physiology (Systems concerned with procreation, paper-11 regulation & neural control)

> Reproduction & family planning/foetal & Neonatal physiology 1

7

Nerve Muscle Physiology 2.

Endocrine Physiology 3.

Central Nervous System 4.

Special Senses 5.

Saw.

(Applied Physiology including Recent advances) Paper-IV:

5

Patho physiology pertaining to systemic physiology 1,

Physiological basis of various Evaluation tests.

Statistics.

Recent advances. 4

Growth & Development including agon?

8

ANNEXURE-III BOM-45/2016

4.2 - Revision Marks distribution in M.D. (Physiology) Practical examination

There is disparity between present M.D. (Physiology) curriculum - practical marks distribution and MGMIHS M.D. (Physiology) Mark list proforma (Annexure III a & III b); A) Present marks distribution -

Standard of Passing: a candidate shall obtain in each of the head of passing on average of minimum three points.

A) Theory examination : 4 Papers, each of 100 marks Duration of each paper : 3 hrs.

Each paper will have 2 long questions and 2 short notes questions with 3 notes (20 marks each) (10 marks each)

Paper I General and cellular physiology, applied Biochemistry, Biophysics /

And Biostatistics

Advanced systemic Physiology and environmental Physiology Paper II

Paper III History of Physiology, Comparative Physiology and Applied Physiology

Recent advances, Medical Education Technology(MET), Paper IV Medical ethics

Instruction regarding weight age given to each system be communicated to paper setter and examiners.

B) Practical Examination: 200 Marks

Amphibian and mammalian experiments, graphs, 1)

- Clinical case presentation and discussion. 2)
- 3) Human experiments
- 4; Hematology experiments

Distribution of Marks (Practicals)

和自己建立。 herman

- Human experiment. 25
- Amphibian 25
- Mammalian 25 25
 - Hematology

C) Viva Examination Datalion Input perstudent

- 1) General Viva 30 Minutes
- 2) Viva on dissertation 3) Microteaching
- 20 Minutes 10 Minutes

D) Internal assessment score obtained by the candidate throughout the course is to be communicated to the university

B) M.D. (Physiology) Practical mark sheet proforma – (Alongwith further, it has been previously resolved for include 10% marks of Grand Viva for dissertation viva; which should be reflected in practical mark sheet proforma).

MGM INSTITUTE OF HEALTH SCIENCES, NAVI MUMBAI MARKLIST FOR PRATICAL AND VIVA-VOCE EXAMINATION COURSE / EXAM: PG-EXAM CENTRE: EXAMINATION FOR-M.D. (PHYSIOLOGY) DATE OF EXAMINATION: 2 1. Viva Clinical Human Experiment Microteaching Amphibian Mammalian Hacmatology Total 100 Marks Presentation Scat No, Sub. Dis. Viva Viva 250 50 50 50 50 50 50 (1+2+3 10 90 SIGNATURE WITH DATE NAME OF EXAMINER COLLEGE 2. 3. 4.

<u>Decision</u> – Resolved to change M.D. (Physiology) practical marks distribution as shown in above proforma.

9

Resolution passed in BOM - 48/2017, dated 24/01/2017

Resolution No. 5.25: Resolved to institute 6 monthly progress Report for PG Students of all Courses from the batches admitted in 2016-17. [Annexure-XVII of BOM-48/2017]

.

ANNEXURE - XVII

Mahatma Gandhi Mission's Medical College and Hospital Navi Mumbai

Six monthly Progress Report for Postgraduate Students

<u>PART A</u>

Name of the PG student:
Department:
Admitted in (Month and Year):
Name of the PG guide:
Report for the period:to

Attendance: _____days (____%)

PART B

Grading as per performance

Grade	Percentage
A	80% and above
В	65% to 79%
C	50% to 64%
D	Below 50%

- 1. OPD work:
- 2. Ward work:
- 3. Lab work:
- 4. OT work:
- 5. ICU work:
- 6. Teaching assignments:

<u>PART C</u>

Progress of Thesis

	 Second and the second se	to the strength of the strength of	and a second
	•		a a second a second a second
······································	·····	· · · · · · · · · ·	
· · · · · · · · · · · · · · · · · · ·			A CONTRACTOR AND A

PARTD

Activities from serial No. 1 to 5 should be rated on a scale of 0 to 10.

1. Case Presentations

Sr. No.	Торіс	Date	Guide	
		-vaic		Marks
				-
	and a second statement of the second s	······································		
			Contraction of the second s	and the second s
energia en estador en e	Management a summer to a product a second second	V/v man		
		and a second		
4				and the second
and a second	· · · · · · · · · · · · · · · · · · ·		1	
		and the second s	and a second	

2. Microteaching

· · · · · · · · · · · · · · · · · · ·	Come	Date	Guide	Marks
	anana ka kampuna kana mga a sasa manana sa sasa	1. 17 - ALTERNATION OF A CONTRACT OF A CONTR		1
1 1 1 1 1 1 1 1 1 1 1 1 1 1 1 1 1 1 1	and a second			
**************************************	a and a subsect of the second s		enterenten beste enterentekongeneratura eta eta alementeko eta	

3. Recent Advances

Sr. No,	Topic		ate	Guide	Marks
	an an a channair, channair a seachain a se	·····		Collection of the second se	
- 000 - 10.1 - 1 - 10		· · · · · · · · ·	······	· · · · · · · · · · · · · · · · · · ·	

PARTE

1. Papers presented

Sr. No.	Title of Paper	Authors	Event	Date

2. Posters presented

Sr. No.	Title of Poster	Authors	Event	Date

3. Publications

(Note: Mention only those publications that are published or are accepted for publication during the said period only)

Sr. No. ·	Title of Paper	Authors	Journal	Year/Vol/ Issue	Page Nos	Indexed/ Non- Indexed	Status
	nor second discount of second s	· · · · · · · · · · · · · · · · · · · ·					
		· 6/++	t tanat a same a		* 1000 * 1000 1 000 - 1000 1 000	*******	
	······································				о тур тиби ими чучу (или ти и идоодог.	бланинин калантар - сулааттар - сулааттар	

4. Seminars

	Sr. No.	Topic	Date	Guide	Marks	
;	×					
		·				
					1	
			· · · · · · · · · · · · · · · · · · ·			
		· · · · · · · · · · · · · · · · · · ·				

5. Journal Clubs

Sr. No.	Journal	Title of Paper	Date	Guide	Marks
1		nangatha Martin S			
		· · · · · · · · · · · · · · · · · · ·		· ·	
				3 -	

6. Marks obtained in tests

Sr.	Date	Theory / Practical	Marks obtained	
No.				
1			• • • • • • • • • • • • • • • • • • •	
		an af ing an		
· · · · · · · · · · · · · · · · · · ·				

7. Any other academic activity conducted:

<u>PART E</u>

1. Papers presented

Sr. No.	Title of Paper	Authors	Event	Date
-		•	19 - 19 - 19 - 19 - 19 - 19 - 19 - 19 -	÷
	i an an an an an		··· ··· · · · · · · · · · · · · · · ·	

2. Posters presented

Title of Poster	Authors	Event	Date

3. Publications

(Note: Mention only those publications that are published or are accepted for publication during the said period only)

Sr. No. ·	Title of Paper	Authors	Journal	Year/Vol/ Issue	Page Nos	Indexed/ Non- Indexed	Status
							
					i i i i		
	** **** sets stratigue dentes in a subscription of the sets.		· · · · · · · · · · · · · · · · · · ·			Juddanation(0.1.7)	27 - 1000 and a cardina a
			and the second of		47 subita a valence e v		
	····						

Certificate by the PG Guide

This is to certify that Dr has an attendance of _____%, during the period to _____has an His /Her performance during the said period has been satisfactory/ average / unsatisfactory.

Overall Grading:

Date:

Name and Signature of PG guide:

Certificate by the Head of Department

This is	to certify	that the	performa	ance	of Dr					
period		to							luring	the
	and the second		v sasses	1103 (Jeen	satisfactory/	average /	unsatisfact	ory.	

Overall Grading:

Date:

.

Name and Signature of HOD:

Final Remarks

Satisfactory / Average / Unsatisfactory

Director (Academics)

Dean

0

Date:

PG, Physiotolay symabus

Resolution No. 1.3.7.13 of BOM-51/2017: Resolved to accept PG Topics (50 hrs)– Anatomy, Physiology, Biochemistry **[Annexure-IV]**

i.N.	Syster	No. of Topics			
	Alimentary	system			
	1. Gastric secretion	2. Pancreatic secretion	4		
	3. Intestinal movements	4. Hepatobiliary system and jaundice			
	Metabo	lism	4		
	1. Carbohydrate metabolism	2. Protein metabolism			
11	3. Fat metabolism	4. Vitamins	7		
	5. Antioxidants	6. Fluid & electrolyte balance			
	7. Acid base balance				
	Reprodu				
111	1. Physiology of pregnancy and lactation	2. Infertility, investigations, Recent	2		
······		advances			
	Alimentary				
	1. Peptic ulcer	2. Secretions of small intestine	_		
IV	3. Digestion and absorption of	4. Balanced diet	5		
	carbohydrates, proteins & fats				
	5. Obesity				
	Cardiovascular system				
	1. Overview of cardiovascular system	2. Cardiac impulse			
	3. Electrocardiogram (ECG)	4. Ileart rate			
	5. Cardiac output	6. Haemodynamics			
v	7. Blood pressure	8. Capillary circulation, tissue fluid	14		
V		formation			
	9. Coronary circulation	10. Shock			
	11. Cardiorespiratory changes in exercise	12. Pathophysiology of cardiac failure			
	13. Cardiac function test, stress test,	14. Recent advances in cardiovascular			
	echocardiography	system			
	Respirator		-		
	1. Overview of respiratory system	2. Mechanics of respiration			
	3. Oxygen transport, oxygen dissociation	4. Carbon dioxide transport			
	curve				
VI	5. Neural regulation of respiration	6. Chemical regulation of respiration	13		
V1	7. Hypoxia, oxygen therapy	8. Acclimatization to high altitudes			
	9. Pulmonary function tests	10. Deep sea physiology, dysbarism	-		
	11. Space physiology	12. Sports Physiology	-		
	13. Recent advances in respiratory				
	physiology				
	Medical Educati				
Vll	1. Overview	2. Educational objectives	5		
* 11	3. Teaching learning process	4. Evaluation			
	5. Educational planning & management				
		~~~~~~~~~~~~~~~~~~~~~~~~~~~~~~~~~~~~~~	50		

### MD Physiology-Second Year - PG Topics-50

S.N.	Systems			
	General physiology			
ļ	1. Homeostasis	2. Cell physiology	6	
	3. Transport across cell membrane	4. Body fluids	Ф	
· ····· · ·	5. Bioelectrical potentials	6. Genetic control mechanism		
n	Environmenta			
11	1 High altitude physiology 3. Deep sea physiology	2 Space physiology	3	
			· ·	
	Ner			
	1. Bioelectrical potentials	2 Classification and properties of nerve fibers		
***	3. Nerve injury, Degeneration and			
III	regeneration of nerve fibers	4. Bioelectrical potentials	7	
	5. Classification and properties of nerve	4.		
	fibers	6. EMG Nerve conduction studies		
	7. Action Potential			
	Muse			
IV	1. Mechanism of muscles contraction	2. Neuromuscular transmission		
	3. EMG & Nerve conduction studies	4. Mechanism of muscles contraction	7	
	5. Properties of skeletal muscle	6. Excitation contraction coupling		
	7. Comparison of 3 types of muscles, types of muscle fibers			
	1. Erythropoiesis			
	3. Immunity	2. Anaemia		
V	5. Blood groups & blood transfusion	4. Haemostasis & blood coagulation 6. White blood cells	10	
	7. Platelets	8. Blood volume		
	9. Innate Immunity	10. Acquired immunity		
	Endoc	rines	······	
VI	1. Anterior pituitary	2. Thyroid		
VI	3. Adrenal cortex	4. Blood glucose homeostasis	6	
	5. Calcium homeostasis	6. Physiology of growth		
	Reprod			
VII	1. Male reproductive system	2. Female reproductive system	3	
·····	3. Contraceptives & infertility			
	Miscell	aneous		
Х	1. History of physiology	2. Evolution of body systems-I	3	
	3. Evolution of body systems-II			
	Research M			
VII	1. Basics of Medical Research	2. Study design & research protocol		
XII	3. Biostatistics	4. Ethical aspects	5	
	5. Presentation & publications			
n al factorisment of Same	Annual and a particular and a second		and a children's trans of the second second second second	
		Total	50	

## MD Physiology-First Year-PG Topics (50)

.

****

<u>S.N.</u>	L	No. of Topics	
X		ry system	8
	1. Overview of excretory system	2. Glomerular filtration	
	3. Mechanism of concentration &	4. Acid base balance	*
	dilution of urine		
······································	5. Fluid & Electrolyte balance	6. Renal function tests	
	7. Diurctics, diatysis peritoneal	8. Body temperature regulation	
	dialysis, haemodialysis, renal		
	transplantation		
XI	Nervou	25	
	1. Overview of nervous system	2. Neurotransmitters	
	3. Reflexes	4. Stretch reflex-Muscle spindle	
	5. Sensations	6. Pain	
	7. Spinal cord-organization, functions	8. Ascending pathways	
	9. Descending pathways-pyramidal	10. Extra pyramidal tracts	να θλαφητική τη 1990. Ελθη έται δια στο του στο ποι το ποι πολοποιο πολογου που το ποι το ποι το ποι το ποι το
	tract	A 0	
	11. Spinal transection	12. Muscle tone	
	13. Equilibrium, vestibular apparatus	14. Cerebellum	
	15. Basal ganglia	16. Cerebral cortex	
	17. Reticular formation, EEG	18. Sleep & wakefulness	
	19. Speech	20. Memory	
	21. Hyporthalamus	22. Limbic system	*********
	23. Autonomic nervous system	24. Cerebral circulation	
	25. Pathophysiology of nervous system		********
XII	Specia	11	
	1. Visual acuity, errors of refraction	2. Accommodation in eye	• •
	3. Photochemistry of vision	4. Visual pathway, lesions of visual	****
		pathway	
	5. Neurology of vision	6. Functions of middle ear	
	7. Colour vision of colour blindness		
	9. Visual reflexes, movements of the	10. Ear-physics of sound, functional	
	eye ball	anatomy of ear	
	11. Cochlea, organ of Corti, auditory		
a - 1979 - 1990, Barl y - 1992 Barr Anna barradar 	pathway		
	Applied physiology		6
	1. Exercise Physiology	2. Pathophysiology of systems	
	3. Sports Physiology	4. Comparative Physiology	
	5. Recent advances in Physiology	6. Applied Biochemistry	
		Total	50
The	scheduling of tonics should be done as n	er requirement during three years of MD (Pl	

### MD Physiology-Third Year-PG Topics-50

.

FTIL YG SYLLADUS

State -

**Resolution No. 1.3.7.11 (i)** of BOM-51/2017: Resolved that the following Bioethics topics in PG Curriculum are to be included for PG students of all specialization and a sensitization of these topics can be done during PG Induction programme:

- Concept of Autonomy
- Informed Consent
- Confidentiality
- Communication Skills
- Patient rights
- Withholding / Withdrawing life-saving treatment
- Palliative Care
- Issues related to Organ Transplantation
- Surgical Research and Surgical Innovation
- Hospital Ethics Committee
- Doctor-Patient relationship

pin PG.

Resolution No. 1.3.23 of BOM-51/2017: Resolved to implement a Structured Induction programme (07 days) for PG students. [Annexure-XLIV]

۰

ŗ.

X.

### MGM INSTITUTE OF REALTH SCIENCES Novi Mumbai

# Induction Program for newly admitted Postgraduate students

Day 1	<ul> <li>Address by Dean, Medical Supto</li> <li>Pre-test</li> </ul>	l, Director (Academics)
	Communication Skills	
	Universal Safety Precautions	
	Biomedical Waste Management	
	Infection Control Policy	
Day 2	• Emergency services	
	<ul> <li>Laboratory services</li> </ul>	
	<ul> <li>Blood Bank services</li> </ul>	
	<ul> <li>Medicolegal issues</li> </ul>	
	<ul> <li>Prescription writing</li> </ul>	
	<ul> <li>Adverse Drug Reaction</li> </ul>	
~ ~	<ul> <li>Handling surgical specimens</li> </ul>	
Day 3	<ul> <li>Principles of Ethics</li> </ul>	
	<ul> <li>Professionalism</li> </ul>	
	Research Ethics	
	Informed Consent	
	<ul> <li>Confidentiality</li> </ul>	(a) The set of the
Dave &	Doctor-Patient relationship	
Day 4	<ul> <li>Research Methodology</li> </ul>	
Day 5	<ul> <li>Synopsis writing</li> </ul>	
Day 6	<ul> <li>Dissertation writing</li> <li>Statistics</li> </ul>	
Day 7	ATES	
	<ul> <li>Post-test</li> </ul>	가 있는 것은 것이 있는 것 같은 것이 같이 있는 것이 있는 것이 있는 것이 같이 있는 것이 있는 것이 있는 것이 있는 것이 같이 있는 것이 없는 것이 없는 것이 있는 것이 있는 것이 있는 것이 있는 것이 있는 것이 있는 것이 있

The Induction Program will be conducted in the first week of June. Timing: 9.30 am to 3.30 pm

(Prof. Dr. Siddharth P. Dubhashi) Director (Academics)

#### Resolution No. 3.5.6 of BOM-52/2018:

(i) Resolved to have allied postings for MD Anatomy, MD Physiology and MD Biochemistry as mentioned below, with effect from batch admitted in 2017-18 onwards:

#### 2) MD Physiology -

- a. Medicine (1 month)
- b. Pathology & Diagnostic (1 month)
- c. Elective (Cardiology / Neurology/Sleep Lab /Respiratory Medicine /Sports
- Medicine- as per availability & choice ) (2 months)

**Resolution No. 3.5.7 of BOM-52/2018:** Resolved to include the below mentioned topics of Bioethics in PG Curriculum, with effect from batch admitted in 2016-17 onwards:

(ii) Physiology : 1. ICMR Ethical Guidelines **UNESCO Bioethics Guidelines** 2. Professionalism 3.

(iv) Further it was also resolved to include the above Bioethics topics in respective PG handbooks.

### Resolution No. 4.1.5 of BOM-53/2018:

Resolved that the books/Journals may be purchased at college level on recommendation of library committee but a list of text book/reference book/journals must be submitted through BOS so as to be incorporated in the subject syllabus as recommended text book/reference book/journals. [Annexure-VIII]

## Annexure-6.3.3

## Book list of MD - Physiology for approval (As per MCI Guidelines)

#### **Books (latest edition)**

- 1. A.C. Guyton Text book of Medical Physiology
- 2. W.F. Ganong Review of Medical Physiology
- 3. Vernon B. Mountcastle- Medical Physiology Vol. I & II
- 4. William's Textbook of Endocrinology
- 5. J.E. Cotes- Respiratory Physiology
- 6. D.T. Harris Experimental Physiology
- 7. Wintrobe's Clinical Hematology
- 8. Brown B.L. Cell signaling, Biology and medicine of signal transudation
- 9. Berne and Levy- Medical Physiology
- 10. Textbook of Medicine by Harrison
- 11. API Textbook of Medicine

#### Journals

03-05 international Journals and 02 national (all indexed) journals

### All books should be latest edition*

**Resolution No. 4.5.4.2 of BOM-55/2018:** Resolved to have 10 short notes out of 11 (10 marks each) in all the papers in university examination for PG courses including superspeciality. To be implemented from batch appearing in April/May 2019 examination onwards for MD/MS/Diploma and August/September 2019 examination onwards for superspeciality.

#### Resolution No. 4.13 of BOM-55/2018: Resolved as follows:-

- (i) Slow learners must be re-designated as potential learners.
- (ii) Students scoring less than 35% marks in a particular subjects/course in the 1st formative exam are to be listed as potential learners. These learners must be constantly encouraged to perform better with the help of various remedial measures.
- (iii) Students scoring more than 75% marks in a particular subjects/course in the 1st formative exam are to be listed as advanced learners. These learners must be constantly encouraged to participate in various scholarly activities.



## MGM INSTITUTE OF HEALTH SCIENCES

(Deemed to be University u/s 3 of UGC Act, 1956) Grade 'A' Accredited by NAAC Sector-01, Kamothe, Navi Mumbai - 410209 Tel 022-27432471, 022-27432994, Fax 022-27431094 E-mail- registrar@mgmuhs.com Website : www.mgmuhs.com

